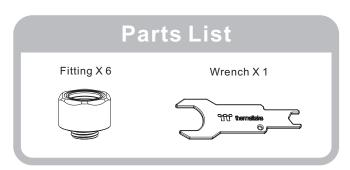
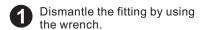
## \*\* thermaltake Pacific C-PRO G1/4" PETG 16mm OD Compression

This product is intended for installation only by expert users. Please consult with a qualified technician for installation. Improper installation may result in damage to your equipment.

- 1. Please carefully read the manual before beginning the installation process!
- 2. It is strongly recommended to use market proven pre-mix coolant, such as Thermaltake Coolant.
- 3. DO NOT USE any kind of alcohol or alcohol derivatives with this reservoir or the acrylic tube may crack and fail! Do not clean it using alcohol either!



## **Installation Guide**

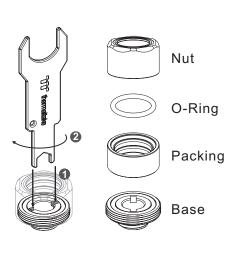


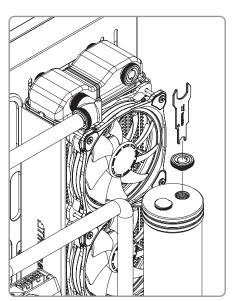


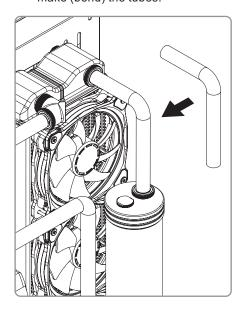
Install the base part of the fitting on the inlet/outlet you want.



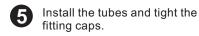
Measure the tube length based on the base part of the fitting, and make (bend) the tubes.



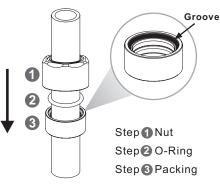




Fit the C-Pro fitting to the tube according to the order in the picture below.









The O-ring and the packing with a groove on the inside diameter must always be installed towards the top of the compression nut.

